



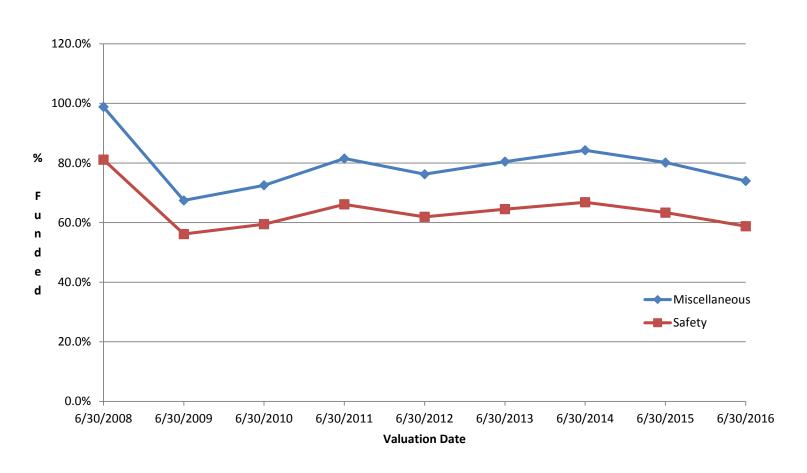
BART Board of Directors
October 11, 2018

- The District currently provides benefits to employees which include, but are not limited to:
 - Retirement Pension Plan managed by the California Public Employee Retirement System (CALPERS), and funded by contributions from the District and it's employees. CALPERS is the largest pension plan in the United States with assets of approximately \$300 billion.
 - Retiree Medical Benefits coverage funded by a Trust established by the District in 2005. The Trust as of June 30, 2018.
 - a. Invested in a combination of stocks, bonds, REIT & cash,
 - b. Benchmark 6.5%,
 - c. Total net assets \$305.9 million and inception to date return is 6.9%,
 - d. Quarterly Report to the Unions
 - Survivor Benefits of active and retired employees funded by the employees (\$15/month),
 - Life Insurance for retired employees.
 - The District also accrues liabilities through Property & Casualty insurance and workers compensation claims and maintains the required reserves related to its self-funded insurance programs for worker's compensation and general liability based on an annual actuarial study.

Funding Summary of Pension, Retiree Health & Other Post-Employment Benefits

	Valuation Date	Market Value of Assets		Total Liability		Unfunded Liability		% Funded
Retirement Pension with CALPERS								
Miscellaneous Employees	6/30/2016	\$	1,614,430,356	\$	2,180,799,091	\$	566,368,735	74.0%
Safety Employees	6/30/2016	\$	180,391,930	\$	306,909,516	\$	126,517,586	58.8%
Retiree Health Benefits	6/30/2017	\$	270,151,000	\$	573,941,000	\$	303,790,000	47.1%
Other Post Employment Benefits								
Life Insurance	6/30/2017	\$	-	\$	34,429,000	\$	34,429,000	0.0%
Survivors Benefits	6/30/2017	\$	7,207,000	\$	34,124,000	\$	26,917,000	21.1%

CALPERS Pension Plan Funding Progress



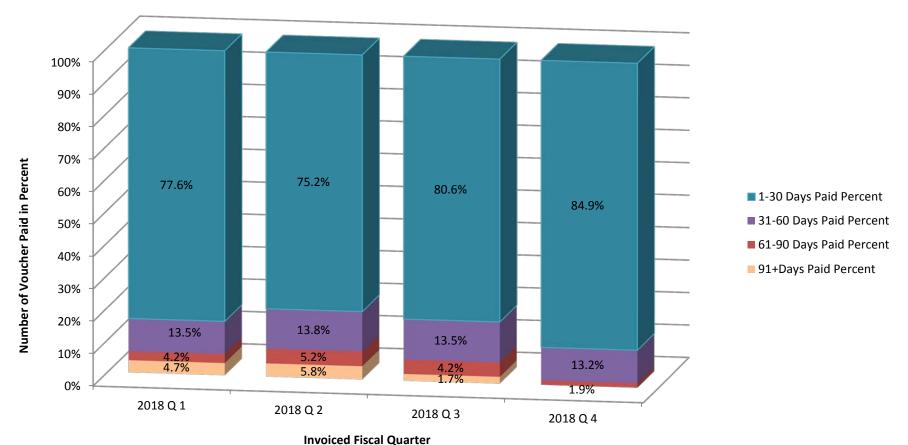
Retiree Health Benefits Plan



Accounts Payable

Our goal is to pay 93% of our invoices within 30 days. We continue to keep our focus on getting our vendors paid as quickly as possible. During the most recent quarter, the District was able to process 84.9% of all paid invoices within 30 days. Of those that were not processed in 30 days, 13.2% were processed within 60 days, and 1.9% were processed within 90 days. The trend depicting the past year is shown here:

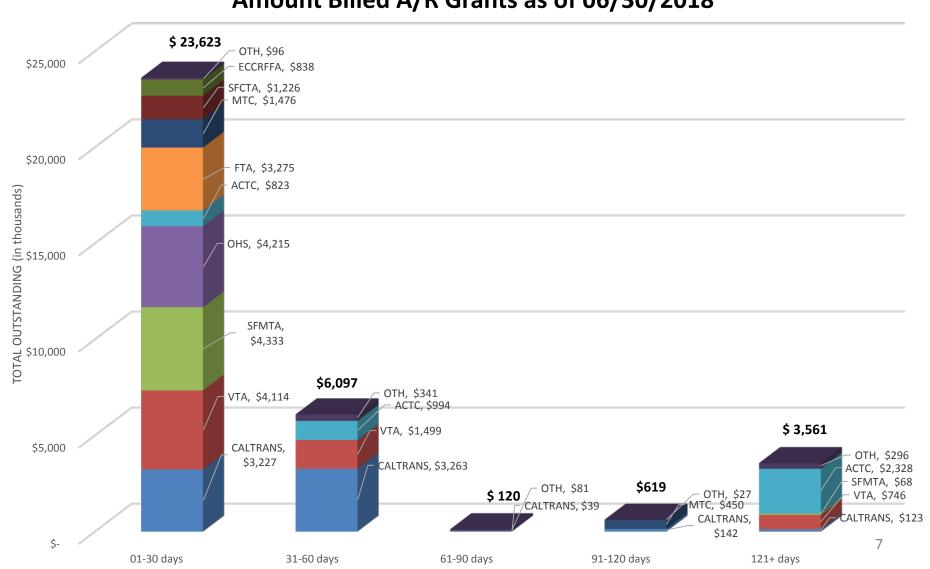
Quarterly Number of Voucher Payment Trend



Accounts Receivable

The time to receive reimbursement from our funding partners is shown in the chart below. The amount outstanding is \$34,020,000 as of June 30, 2018.

Amount Billed A/R Grants as of 06/30/2018



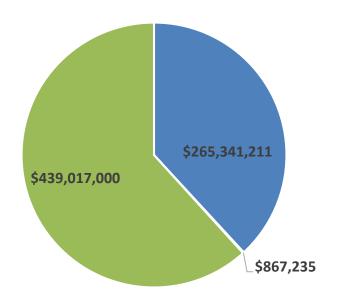
3. DISTRICT FINANCES

The District continues to actively search for investments which meets the Investment Policy and generates a yield higher than zero. Shown below are the composition of the District's cash and investments as of the end of the quarter.

Cash and Investments

Total Cash in Banks: \$265,341,211Total CD Investments: \$867,235

- Total Government Securities: \$439,017,000
- Weighted average return on our Investments has been trending higher. Current quarter's rate of return is 1.62% compared to 1.46% reported in previous quarter. The weighted average maturity (WAM) of our Investment portfolio is 136 days.
- Pie chart showing the difference in cash, CD investments and government securities



Government Securities:

- FHLB
- UST
- IADB
- IFC
- FNMA
- IBRD

Debt

- The District currently has two types of debt outstanding:
 - 1. Sales Tax Revenue Debt
 - 2. General Obligation Debt

Sales Tax Revenue Debt

- Currently outstanding debt of \$528.81 million.
- Annual Debt Service \$45.6 million (effective after December 2017 Sales Tax Refunding).
- ➤ Debt Services comes "off the top" of sales tax revenues remitted to the district by the State Board of Equalization.
- This directly impacts the operating budget.

General Obligation Bonds

Measure AA

- Currently outstanding debt of \$566.2 million.
- ➤ Issued \$740 of \$980 authorized.
- ➤ Most recent assessment for fiscal year 2017/2018 is \$6.30/\$100,000

Measure RR

- Currently outstanding debt of \$271.6 million.
- Issued \$300 million out of \$3.5 billion authorized.
- ➤ Most recent assessment for fiscal year 2017/2018 is \$2.10/\$100,000